

## Towards the completion of

## your M.A.

- Submitting Your Work to the
- **Bar-Ilan Libraries and Information system**



### Why there is a need to submit?

BIU Libraries serve as depositories for the M.A. and Ph.D. theses and dissertations that are submitted in Bar-Ilan University.

According to the regulations of the School of Graduate Studies,

graduate students are obligated to submit printed and electronic

copies of their works for preservation in the library, as part of

the graduation requirements.



# What is needed to complete the deposition process?

IIIII

To complete the deposition process, you need to prepare a few things, which are listed in the <u>Libraries</u> and Information System website.

This presentation will focus on the guidelines to properly format the electronic copy of your thesis.

Guidelines, clarifications and examples regarding the formatting of the electronic copy of a M.A. thesis written in the English language

In addition to the guidelines in this presentation, special guidelines for dissertations written in different languages (Arabic, Russian and so on); Special guidelines for work written in LATEX and for Article-based M.A./Ph.D. or M.A./Ph.D. can be found in the Libraries and Information System website.

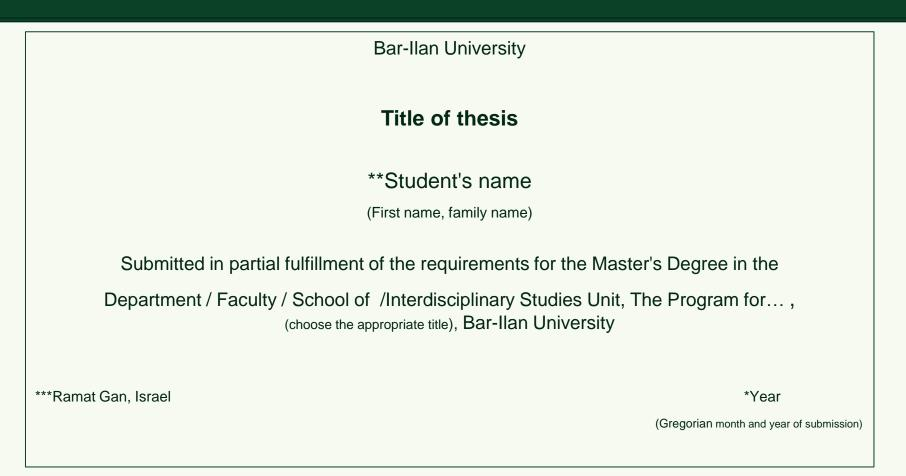
# The work must be arranged according to the following outline:

Title page (in English) Supervisor page (in English) Dedication/acknowledgement (optional, in English) Table of contents (including abstracts, in English) Lists of illustrations, tables, charts, abbreviations (if exist) Abstract (in English) Introduction Body of work Discussions and conclusions Bibliography Appendix/appendices (if exist) Abstract (in Hebrew) Supervisor page (in Hebrew) Title page (in Hebrew)

no page number Roman numerals (I,II,III) Arabic numerals (1,2.3) Arabic numerals Arabic numerals Arabic numerals Arabic numerals Hebrew letters (א"ב) no page number no page number



### **English Title Page**





\* The year of the first submission should be entered. Only if significant changes are made and there was another review, then the year of the second submission should be written. \*\* Your name in the dissertation should be the same as in all the forms connected to the deposition.

\*\*\* For the Faculty of Medicine thesis: Safed, Israel

### Supervisor page in English

This page comes after the title page and is to be phrased as follows:

This work was carried out under the supervision of Prof./Dr.\_\_\_\_

Department/Faculty/School of/ Interdisciplinary Studies Unit, the Program for

(Choose the most appropriate), Ba	ar-llan	University
-----------------------------------	---------	------------



### "Choose the most appropriate" in the Title Page and Supervisor's Page

If your work was written within a faculty that does not have an internal division into departments, the name of the faculty must be stated.

If your work was written within a specific department/school, **only** the name of the department/school must be stated, **without** the faculty name.

The official name of the faculty/department/school/unit must be written as it appears on their official website. For your convenience, consult the <u>full list</u>.



### Ensuring Proper English on Title Page and Supervisor Page

You need to pay special attention to capital letters on the title page:

- Capitalize every first letter of every word of the title, except for conjunctions.
- Capitalize the first letter of the name of the author (First name before Last Name).
- Capitalize the first letter in every word from the example title page, (Department, Ph.D. Thesis, etc.)
- Capitalize the first letter of the department/faculty/etc., name (except for conjunctions), for example:
- >The Mina and Everard Goodman Faculty of Life Sciences
- >Interdisciplinary Studies Unit, The Program for Hermeneutics and Cultural Studies

#### You need to pay special attention to capital letters on the supervisor page:

- Capitalize the first letter from every word from the example supervisor/s details page.
- Capitalize the first letter of the advisor's name.
- Capitalize the first letter of the department/faculty/etc., name, (except for conjunctions).

### **Dedication and/or Acknowledgement Page**

- If you want to add an optional dedication page and/or an acknowledgement page,
  - they follow the supervisor page. Dedication and acknowledgement pages need to be on separate pages.
- Dedication and/or acknowledgement pages in English should be in the English section of the paper.
- Dedication and/or acknowledgement in Hebrew should be in the Hebrew section of the paper.





### **Table of Contents in English**

Table of Contents follows the Dedication/Acknowledgement page/s and should include at least the following chapters:

Abstract (in English), introduction, body of the work divided into chapters (such as: theoretical background/literature review/research aims/materials and methods, results, discussion/ conclusions), bibliography, appendices (if exist), abstract (in Hebrew)

#### Important:

- The Introduction page numbering will start with page no. 1
- Both the English and Hebrew abstracts must be included in the table of contents.
- The table of contents must have the same chapter names that appear in the body of the work with the same page numbers. (After the final proofreading of your work, do not forget to refresh the automatic table of contents or correct it manually.)



### Lists of Illustrations, Tables, Charts, Abbreviations (if exist)

Different lists, if they exist in your work, follow the table of contents pages, in a separate page. Each list should start on a new page. List pages are not numbered. However, each item in the list has a page number.

The **list of articles/publications**, if they exist and you want to mention them in your work, **must come as an appendix chapter/subchapter** (and not as part of the lists discussed here).

If the same articles are an integral part of your work, there is no need for a separate list, since they must appear in the table of contents. See additional information about <u>formatting an article-based work</u>.



### **Abstract in English**

The English abstract should follow the table of contents, (unless there are lists of illustrations/ tables/ charts/ abbreviations). The abstract should be numbered with Roman numerals (i, ii, iii)

Since an abstract is not considered a chapter of the paper, it should not be numbered as chapter 1 in the body of the work and in the table of contents.



### **Body of the Work**

After the abstract in English comes the body of the work.

The Introduction will be chapter no. 1 and the first page of the introduction will be numbered as 1. The rest of the pages will be numbered sequentially until the end of the bibliographic list, or the appendix (if it exists).

Make sure that all parts of the work are correctly edited in terms of wording, grammar and consistent spelling, as done in professional literature.

Please pay attention that special symbols and/or characters, if you used them in your work (usually relevant to works in the life sciences, exact sciences, engineering, etc.) appear correctly after converting the file to PDF format.



### **Hebrew Part of the Work**

As can be seen in slide no. 5, after the bibliography chapter or the appendix chapter, if exists, will come: the Hebrew abstract, the Hebrew supervisor page and the Hebrew title page.

#### <u>Hebrew Abstract (תקציר בעברית)</u>

Hebrew Abstract pages will be numbered with Hebrew letters (x, z, x). If the abstract includes more than one page, within the file, the pages will appear in the reading order of the file (i.e., the first page of the abstract will come immediately after the last page of the body of the work; the next page will be the abstract's second page, etc.). This order will be different in the printed version of the work. Clarifications for this appear in the <u>instructions for the printed work</u>.



### **Hebrew Supervisor Page**

This page must be worded as follows:

### עבודה זו נעשתה בהדרכתו/ם של פרופ'/ד"ר

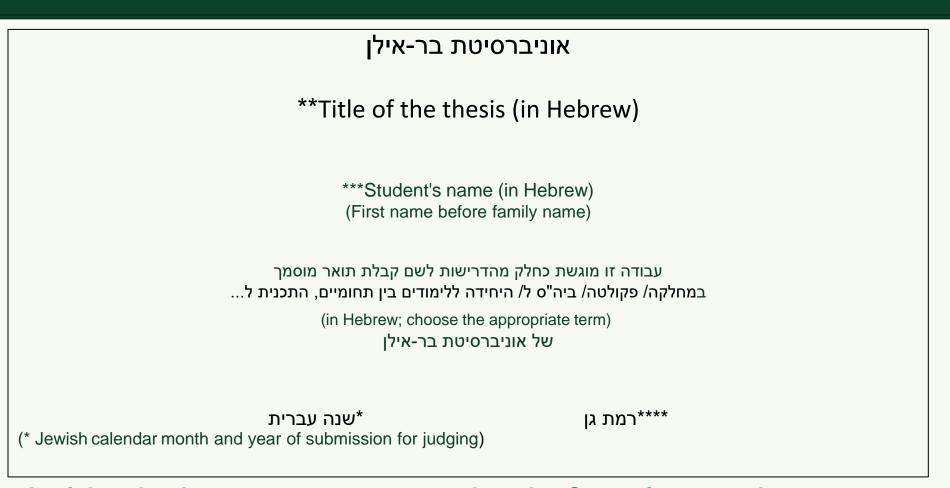
מן המחלקה/פקולטה/ביה"ס ל/היחידה ללימודים בינתחומיים, התכנית ל...

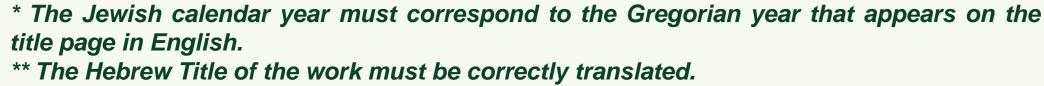
(יש לבחור את המתאים).

של אוניברסיטת בר-אילן.



### **Hebrew Title Page**





\*\*\* The Student's name in Hebrew must be identical to the one in English \*\*\*\* For the Faculty of Medicine thesis: צפת

### Saving your Work in PDF format

After formatting your work, as described in this presentation, you need to make a copy of it in a PDF format. The PDF file must be unprotected. The file will be processed in the library departments and various protections will be added.

Make sure that the conversion to the PDF format has no glitches. Special attention should be given to the automatic table of contents (make sure the links are valid) and special symbols in the fields of exact sciences, engineering, etc.

Once the copy has been approved by the staff for the Thesis and Dissertation Depository Department, **it will not be possible to resubmit it, even if errors are found in the work**.





